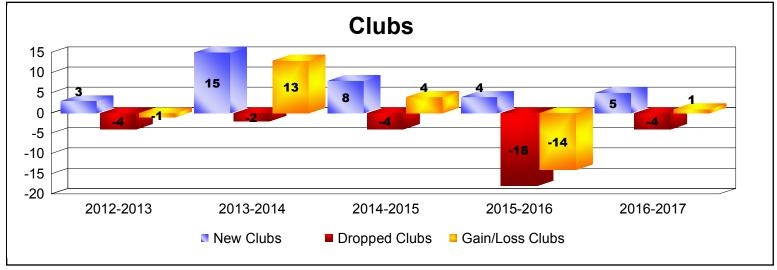
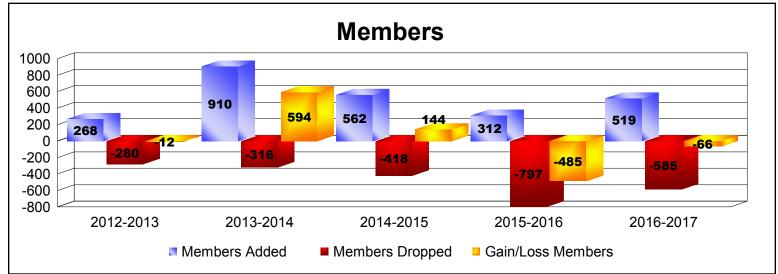
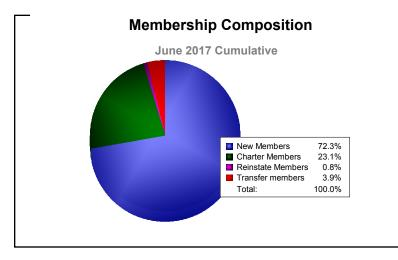
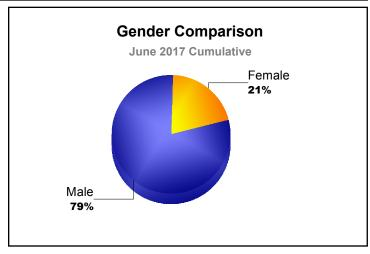
District 315B2 As of June 2017 Cumulative

Year	New Clubs	Dropped Clubs	Gain/ Loss Clubs	New Members	Charter Members	Reinstate Members	Transfer Members	Total Member Added	Total Members Dropped	Gain/ Loss Members
2012-2013	3	-4	-1	198	60	8	2	268	-280	-12
2013-2014	15	-2	13	507	370	31	2	910	-316	594
2014-2015	8	-4	4	336	193	22	11	562	-418	144
2015-2016	4	-18	-14	185	115	3	9	312	-797	-485
2016-2017	5	-4	1	375	120	4	20	519	-585	-66
Average	7	-6	1	320	172	14	9	514	-479	35









MBR0065 Page 1 of 1 7/21/2017 12:50:14PM